# **1-ABS Series**



CE

### Applications

• Utilizing a sealed, submersible pump with sump-type pick-up, the 1-ABS offers low on and off levels and is ideal for in-pan placement for condensate removal. An integrated, unique float switch design assures reliability and security while providing easy access to the float for servicing.

#### Features

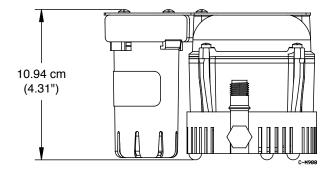
- Permanently lubricated motor bearings requires no maintenance during life of pump
- Oil-filled to maximize heat dissipation
- Epoxy-coated cast aluminum pump housing
- Automatic on-off operation
- Easy to remove float housing for servicing
- Includes removable inlet filter screen
- Includes 90°  $\frac{1}{4}$ " MNPT adapter (suitable for  $\frac{1}{2}$ " I.D. (25 mm) vinyl tubing)
- Low on and off level; turns on at 44.5 mm and off at 31.75 mm; will operate in most standard condensate drain pans
- Includes 3 m cord

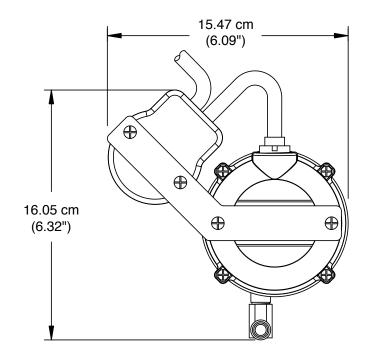
### Construction

Motor: 1/150 hp Housing: Epoxy-coated cast aluminum Cover: Epoxy-coated cast aluminum Volute: Nylon Impeller: Nylon Shaft Seal: Nitrile Screen: Polyethylene Switch Bracket: Stainless steel

# Little GIANT.

### **Engineering Data**





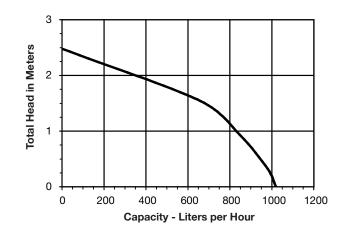
Spe	cificatio													
								Performance (LPH @ Head)			Shut		Power	Weight
ltem No.	Model No.	Discharge	HP	Volts	Hertz	Amps	Watts	.30 m	.91 m	1.5 m	Off	Bars	Cord	Kg
550531	1-ABS	1/4" MNPT	1/150	230	50	.6	70	946	825	682	2.47m	0.30	*3.35m	1.59

\* No plug

## **Replacement Parts**

Item	Part Number					
Volute	116375					
Impeller	116437					
Seal Ring	928007					
Screen	101376					
Elbow Discharge	943076					
Float Replacement	950060					
Float Screen	950284					

### Performance Data





P.O. Box 12010 Oklahoma City, OK 73157-2010 Email: export@LittleGiantPump.com www.LittleGiant.com